



This is Freedom. Go Explore.



Start Your Adventure

Life is full of adventure; whether you are someone who travels the world seeking the thrill of unique experiences or someone who relishes in the marvels of local captivations, adventure can be found around every corner.

Whatever your pursuits, don't settle for second best, with Auto-Sleepers you can take luxury wherever you go. So whatever you set your sights on, your next adventure starts here.

Contents

Peugeot Van Conversions

Mercedes Coachbuilts

Peugeot Coachbuilts

Coachbuilt Personalisation

Peugeot AL-KO Coachbuilts

Chassis Features and Options

Mercedes Coachbuilts

Reducedes Coachbuilts

Coachbuilt Personalisation

Reducedes Coachbuilts

Table Habitation Climate Control

Warranty

Weights & Dimensions



Power With Economy

The class leading Auto-Sleepers Motorhome range have a high specification befitting their flagship status and are built on the latest Euro 6 compliant range of Diesel engines, combining power with performance yet being environmentally friendly with low emissions.





Safety First And Foremost

Being safe in your vehicle is paramount. All Auto-Sleepers models have obtained EC Whole Vehicle Type Approval. That is why the forward facing seating in Auto-Sleepers' conversions is tested to European seat belt anchorage standards. All models comply with British and European safety standards as independently verified by the National Caravan Council (NCC) and VCA.







Award-Winning Manufacturer

Auto-Sleepers have been building motorhomes of exceptional quality for over fifty years. Our motorhomes are hand built by experienced craftsmen combining practicality with internal and external design innovations. Never before have these qualities been better combined than in the latest Auto-Sleepers range. For those who aspire – arrive in style with an Auto-Sleeper.













Peerless & Refined /



Peugeot Van Conversions

Our Panel Van Conversions are versatile vehicles, perfect for both everyday trips or longer holidays away. Their practical size will give you confidence when negotiating narrow country lanes, and finding a parking space at the supermarket. Inside, you'll find the luxury and quality you'd expect of an Auto-Sleeper motorhome. Models

Min Berth



Max. Berth



Key Features



160bhp Peugeot Euro Engine

Drive with confidence the 2018 Auto-

Sleepers range features powerful 160bhp engines as standard





Optional Fiat Ducato 130bhp or 150bhp Comfort-matic gearbox available on all Auto-Sleeper 2018 Peugeot models.

PROFESSIONAL



AL-KO Air-Top Suspension

For enhanced performance Peugeot's twin leaf rear axle suspension has been upgraded to AL-KO's Air-Top system as standard



Grade 3 Fully Insulated

All our van conversions feature Grade III Classification for heating and thermal insulation.



80W Solar Panel

Be more self-sufficient and save money on your next holiday thanks to the included Solar Panel.



Underfloor Mounted LPG Tank

25 litre underfloor mounted LPG gas tank installed, offering hassle free practicality with numerous benefits



wired for innovation

GPS Sargent CAT6 Tracker Pre-Installed (£95 Annual Subscription applicable) Auto-Sleeper motorhomes are protected

24/7 with the Sargent CAT 6 Tracker. Annual subscription fee of £95 is applicable.



Integrated Touch Screen Media Console with DAB Radio, Satellite Navigation and Bluetooth® Connectivity

Make your way to your holiday destination with ease and with the latest audio technology.





Truma Aventa Comfort (optional)

Enjoy a pleasant indoor climate thanks to the Truma Aventa Comfort roofmounted air conditioning system.





















_Compact Versatility

Symbol

The iconic Auto-Sleeper Symbol is sleek, compact, and offers full versatility, promising to cope with both short and extended getaways. The MWB chassis is super-agile yet the Symbol does not compromise in space or layout due to the innovative interior design.











Key Weights >>

- MTPLM 3300kg

- MIRO 2815kg
 Maximum User Payload 485kg
 Essential Habitation Equipment 10kg



Dimensions >>

- Vehicle Height (incl TV aerial) 2640mm
 Overall Width (mirrors extended) 2508mm
 Overall Length 5413mm



Bed Sizes >>

- Front Double 1860 x 1460mm / 6' 1" x 4' 9"
 Nearside Single 1940 x 630m / 6' 4" x 2'1"
 Offside Single 1715 x 700mm / 5' 8" x 2' 4"



Water Tanks >>

- Fresh Water Tank 69ltrs Waste Water Tank 40ltrs

Interior Layout >>







Sleeping Options >>



Watch the 2019 Symbol video online at Auto-Sleepers.com and on our Youtube and Vimeo channels.





















Symbol Plus

The iconic Auto-Sleeper Symbol is sleek, compact, and offers full versatility, promising to cope with both short and extended getaways. The MWB chassis is super-agile yet the Symbol does not compromise in space or layout due to the innovative interior design.









Key Weights >>

- MTPLM 3500kg

- MIRO 2975kg
 Maximum User Payload 525kg
 Essential Habitation Equipment 10kg



Dimensions >>

- Vehicle Height (incl TV aerial) 2640mm
 Overall Width (mirrors extended) 2508mm
 Overall Length 5998mm



Bed Sizes >>

- Front Double 1860 x 1660mm / 6′ 1″ x 5′5″
 Nearside Single 1800 x 650m / 5′ 10″ x 2′2″
 Offside Single 1920 x 740mm / 6′ 4″ x 2′ 3″



Water Tanks >>

- Fresh Water Tank 69ltrs Waste Water Tank 40ltrs

Interior Layout >>



Watch the 2019 Symbol Plus video online at Auto-Sleepers.com and on our Youtube and Vimeo channels.

Sleeping Options >>

























The Couples Choice

Warwick Duo

The Warwick Duo has long been Auto-Sleepers' top selling 2-berth end lounge panel van, thanks in part to the innovative and stylish design features. One can relax in spacious comfort throughout the day and then take full advantage of the versatile sleeping arrangements at night; with a choice of either a large double or practical single bed sleeping positions.



Key Weights >>

- MTPLM 3500kg

- MIRO 2857kg
 Maximum User Payload 643kg
 Essential Habitation Equipment 10kg



Dimensions >>

- Vehicle Height (incl TV aerial) 2640mm
 Overall Width (mirrors extended) 2508mm
 Overall Length 5998mm









Bed Sizes >>

- Rear Double 1870 x 1850mm/ 6' 2" x 6' 1"
 Nearside Single 1850 x 680m/ 6' 1" x 2' 3"
 Offside Single 1850 x 680m/ 6' 1" x 2' 3"



Water Tanks >>

- Fresh Water Tank 69ltrs Waste Water Tank 40ltrs

Interior Layout >>



Sleeping Options >>



5998mm



Take a step inside the Auto-Sleepers Warwick
Duo from the comfort
of your home with our
online virtual Tour.



Watch the 2019 Warwick Duo video online at Auto-Sleepers.com and on our Youtube and Vimeo channels.



















Fairford

Introduced to the iconic Auto-Sleepers van conversion line up in 2017, the Fairford is a spacious four berth built on the extra long wheel based **Peugeot Boxer.** The van features a versatile twin lounge layout; practical dinette seating in the front leads through to a spacious rear living area to deliver











Key Weights >>

- MTPLM 3500kg

- MIRO 3076kg
 Maximum User Payload 424kg
 Essential Habitation Equipment 10kg



Dimensions >>

- Vehicle Height (incl TV aerial) 2640mm
 Overall Width (mirrors extended) 2508mm
 Overall Length 6363mm



Bed Sizes >>

- Front Double 1940 x 1340mm/ 6′ 2″ x 6′ 1″ Rear Double 1870 x 1220m/ 6′ 2″ x 4′ 0″



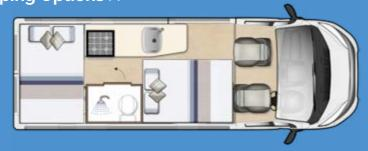
Water Tanks >>

- Fresh Water Tank 69ltrs Waste Water Tank 40ltrs

Interior Layout >>



6363mm **Sleeping Options** >>





Take a step inside the **Auto-Sleepers Fairford from** the comfort of your home with our online virtual Tour.



Watch the 2019 Fairford video online at Auto-Sleepers.com and on our Youtube and Vimeo channels.















Kemerton XL

Offering everything one could ever need in a van conversion and designed to offer you the very best in luxurious living. With a full width bathroom, a fully appointed kitchen and spacious lounge area, the Kemerton XL truly boasts a specification second to none.









Key Weights >>

- MTPLM 3500kg

- MIRO 3054kg
 Maximum User Payload 446kg
 Essential Habitation Equipment 10kg



Dimensions >>

- Vehicle Height (incl TV aerial) 2640mm
 Overall Width (mirrors extended) 2508mm
 Overall Length 6363mm



Bed Sizes >>

- Front Double 1980 x 1880mm/ 6' 6" x 6' 2"
 Nearside Single 1980 x 680m/ 6' 6" x 2' 3"
 Offside Single 2050 x 700mm/ 6' 9" x 2' 4"



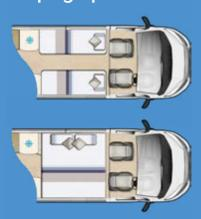
Water Tanks >>

- Fresh Water Tank 69ltrs Waste Water Tank 40ltrs

Interior Layout >>



Sleeping Options >>





Take a step inside the Auto-Sleepers Kemerton XL from the comfort of your home with our online virtual



Watch the 2019 Kemerton XL video online at Auto-Sleepers.com and on our Youtube and Vimeo channels.



















King of the Road King of the Road

Offering majestic luxury; The Kingham raises the bar to new heights. The Kingham features a rear fixed double bed, an indulgence normally reserved for coachbuilt motorhomes. For optimum sleeping comfort the bed can slide back to lift the rear section, providing additional backrest support. At the front, a fully featured kitchen and swivelling cab combine to create a practical living area. For those looking for coachbuilt luxury in a compact van conversion the Kingham is simply a must have.









Key Weights >>

- **MTPLM** 3500 kg

- MIRO-3067kg
 Maximum User Payload 433kg
 Essential Habitation Equipmen 10kg



Dimensions >>

- Vehicle Height (incl TV aerial) 2640mm
 Overall Width (mirrors extended) 2508mm
 Overall Length- 6363mm



Bed Sizes >>

Front Double - 1900 x 1200mm/ 6′ 3″ x 4′ 0″



Water Tanks >>

- Fresh Water Tank 69ltrs Waste Water Tank 40ltrs

Interior Layout >>





Take a step inside the Auto-Sleepers Kingham from the comfort of your home with our online virtual Tour.



Watch the 2019 Kingham video online at Auto-Sleepers.com and on our Youtube and Vimeo channels.



















Warwick XL

The Warwick XL builds on the concept of the ever-popular Warwick Duo providing a huge rear lounge which converts quickly into full-length single beds, or an exceedingly comfortable double bed. Alongside is a spacious bathroom with a fully separate shower and a large fully appointed kitchen on the nearside to provide truly open-plan accommodation ideal for both short breaks and long





Key Weights >>

- **MTPLM** 3500 kg

- MIRO 3031 kg
 Maximum User Payload 469 kg
 Essential Habitation Equipment 10kg



Dimensions >>

- Vehicle Height (incl TV aerial) 2640mm
 Overall Width (mirrors extended) 2508mm
 Overall Length 6363mm







Bed Sizes >>

- **Rear Double** 1870 x 1920mm/ 6′ 2″ x 6′ 4″
- Nearside Single 1900 x 700mm/ 6' 3" x 2' 4"
 Offside Single 1900 x 700mm/ 6' 3" x 2' 4"



Water Tanks >>

- Fresh Water Tank 69ltrs Waste Water Tank 40ltrs

Interior Layout >>



Sleeping Options >>







Take a step inside the Auto-Sleepers Warwick XL from the comfort of your home with our online virtual Tour.



Watch the 2019 Warwick XL video online at Auto-Sleepers. com and on our Youtube and Vimeo channels.







Cutting Edge Engines >>

Auto-Sleepers 2019 Peugeot range motorhomes are fitted with Peugeot's BlueHDi 2.0L engines. BlueHDi is the name given to Peugeot's latest generation of fuel and environmentally efficient Diesel engines.

diesel heritage and innovative, automotive engineering excellence, BlueHDi complies with Euro 6 emission standards to deliver a driving experience rich in power and performance but with exceptional fuel economy and CO2 emissions.

BlueHDi engines meet Euro 6 standards thanks to Selective Catalytic Reduction (SCR) and Particle Filtration processes. A three stage cleansing process specifically targets the pollutants of diesel combustion, removing hydrocarbons and carbon monoxide, reducing nitrogen oxides by up to 90% and eliminating 99.9% of particulates:





- **Stage One** the oxidation catalytic converter eliminates the HC and the CO2, transforming them into water (H2O) and carbon dioxide (CO2)
- **Stage Two** the SCR (Selective Catalytic Reduction) transforms the nitrogen oxides (NOx) into water and nitrogen (N2), which is the main constituent of air (78%), due to the addition of AdBlue® (mixture of urea
- Stage Three the Particulate the particulates by number



BlueHDi delivers the cleanest diesel engine possible and exceptional fuel economy specification and refinement.

AL-KO Air-Top Suspension >>

The AL-KO Air-Top system is fitted as a proven performance enhancing upgrade to Peugeot's own twin leaf rear axle suspension.

stability and provides significantly improved driving comfort even under full load.

free and can be used independently on each rear wheel to assist levelling out uneven loading whilst travelling and/or onsite when parking on uneven ground.



Athermic Windows >>

Auto-Sleepers' Peugeot van conversions feature factory bonded athermic windows. These windows provide a stylvish in both directions, provides insulation for year round use, offers improved security and are tinted for maximum privacy.

Underfloor Mounted LPG Tank >>

All 2018 Auto-Sleeper Peugeot Van Conversions have a 25 litre underfloor mounted LPG gas tank installed, offering hassle free practicality with numerous benefits including:



- Readily available from 1000's of petrol stations throughout Great Britain and Europe.
- refilling them is as easy as filling the fuel tank
- No heavy bottles to lift. carry or manhandle
- No middle of the night change overs required
- Economical to use at approximately half the cost of cylinders, cost per litre typically only 60p

- · Interior space saving, the tank is externally mounted to the underside of the Motorhome
- Easy read LED tank gauge and an Auto-Stop feature to prevent any chance of overfilling
- Reliable and safety proven, extensively tested for peace of mind and fully approved Type Approval Legislation.

Peace Of Mind On The Road >>

The standard safety featuresof the Auto-Sleepers 2018 Peugeot range include: ESP - Electronic Stability Program, ABS - Anti-lock Braking System with EBA -Emergency Braking Assistance, **EBFD** - Electronic Brake Force Distribution, disc brakes, passenger and driver's airbags, fuel supply safety cut off, driver's seat belt indicator and safety auto-reverse windows.

Choice of Colours >>

Peugeot van conversions are available in a choice of 4 colours.









Base Vehicle Specification

- · Peugeot Twin Leaf rear suspension and AL-KO dual Air-Top suspension system installed*
- Turbo Diesel 160bhp Euro 6 manual engine
- Sargent CAT6 Vehicle Tracker Pre-Installed (£95 Annual Subscription Applicable)
- ESP, ABS brakes with EBA, EBFD as standard
- Optional Fiat Ducato 130/150bhp Comfort-Matic Engines#
- · Alloy wheels*
- Cruise control^{*}

- Integrated touch screen media console with DAB radio, Satellite Navigation and Bluetooth® connectivity & steering wheel controls*
- Cab air conditioning*
- · Battery Isolator on ignition
- USB and Auxiliary input sockets
- · Single key central locking for cab and habitation door
- · Driver and passenger airbags
- · Driver and passenger seat armrest

- · Power assisted steering
- Electrically heated and adjustable door mirrors
- · Electric cab windows
- 12v socket
- UV filtering tinted glass
- · Spare wheel & carrier with remote tyre pressure valve
- · LED daytime running lights
- · Rear fog lights
- · Front fog lights#

Exterior General

- Four body colours to choose from including 3 metallic paint colours
- Colour co-ordinated front bumper and door handles##
- Athermically treated privacy glass with concertina blinds & flyscreens
- Space saving 25 litre under floor mounted LPG gas tank fitted with LED level gauge
- · Colour reversing camera with rear view mounted LCD screen*
- 80W solar panel*
- · LED strip awning light
- Maxview TV aerial
- · Thule (Omnistor) roof mounted canopy awning*
- External TV socket
- · External gas BBQ point
- External 230v mains socket
- · Styling longitudinal roof bars
- Electric slide-out entrance step with auto retract on engine start

Interior General

- Choice of Luxurious Limewash or Verada Oak furniture with chrome fixtures and fittings
- · Panoramic opening rooflight
- · Privacy blinds & flyscreen's to all opening windows
- · Choice of Designer 'Catalan', 'Casa Milà' or 'Sagrada' fabrics providing luxurious interior soft furnishings
- High quality Reflex™ foam upholstery
- Memory foam mattress**
- · Removable interior carpets including the cab
- · LED spotlights and roof lighting with a power saving of up to 70%
- · Scatter cushions
- · Fire extinguisher
- · Swivel cab seats on all front lounge models
- · Gas strut assisted bed tops and drop down access door to under seat storage space
- Swivel Passenger seat (Warwick XL) Over-cab storage compartment
- · Spacious wardrobe
- Range of high & low level storage lockers
- Cocktail cabinet with crystal wine glasses • Smoke and carbon monoxide alarms
- · Freestanding and/or single leg tables
- · Low level LED lighting in the elevated cab step fascia

Electrics + Plumbing

- · Sargent EC700 electrical system with LCD control panel
- · Split charged leisure battery
- Four 230v sockets & two 12v sockets
- · Drive Safe Regulator
- · Electric mains hook up lead
- Truma iNet Control Box
- · Truma dual fuel Combi blown air central heating and water heater
- · Truma Comfort air-conditioning#
- · 69 litre fresh water tank
- · 40 litre waste tank
- Large bore waste pipe work for efficient drainage

Kitchen

- · Spacious and fully equipped with additional work surface
- · Hob with 3 burner hob plus electronic ignition oven and grill
- · 230v microwave oven
- · 12 volt extractor fan with down-lighters
- · Cutlery drawer
- · 3 way large refrigerator with freezer compartment
- · Kitchen centre sink incorporating draining board and cutlery drying rack
- · Kitchen roll holder · Melamine crockery set & cooler bag

- **Bathroom**
- · Combined shower and toilet compartment with integrated washbasin
- Vanity cupboard/storage
- · Separate shower cubicle with extractor fan (Kemerton XL and Warwick XL)
- Storage cupboard
- · Electric flush cassette toilet with separate header tank (model specific)
- · Chrome fixtures and fittings
- · Anti slip shower mat
- · Ducted blown air outlet
- · LED lighting
- · Roof vent with flyscreen

Optional Upgrades >> **Premium Pack**

- Integrated DAB Radio with **Satellite Navigation**
- Alloy wheels AL-KO dual Air-Top suspension system
- Thule (Omnistor) canopy awning
- Colour reversing camera with LCD screen*
- Cruise control Cab air conditioning 80W solar panel
- Media Pack
- · Mecatronic 65cm Automatic Satellite System; - Fully Automatic Tuning - Receives transmissions from Astra 1,
- Compatible with any SD/HD Free to air
- Astra 2, Astra 3 and Hotbird satellite receivers

Winter Pack

- · Concertina cab blinds in lieu of cab curtains
- Fresh & waste water tank heater blanket
- · Truma Combi heater upgrade
- · Wheel arch insulation blankets









Peugeot Coachbuilts

Peugeot Coachbuilts remain as one of our most popular ranges, offering customers luxuriously styled interiors and optimium driving performance, built to our exceptional quality standards. Models are available as both low profile and highline Coachbuilt models with a choice of Short, Medium, and Long wheel base chassis.

Models

6

Min Berth



Max. Berth



Key Features



160bhp Peugeot Euro Engine

160bhp engines as standard

Drive with confidence the 2019



Auto-Sleepers range features powerful



Optional 130/150bhp Fiat Comfort-matic

Optional Fiat Ducato 130bhp or 150bhp Comfort-matic gearbox available on all Auto-Sleeper 2019 Peugeot models.



3.5 Tonne Chassis Models

An range for everyone; Auto-Sleeper Peugeot coachbuilts are built on a lightweight 3500kg chassis, so they can be driven on a standard driving license.



Grade 3 Fully Insulated

All our coachbuilts feature Grade III Classification for heating and thermal insulation.



80W Solar Panel

Be more self-sufficient and save money on your next holiday thanks to the included Solar Panel.



Underfloor Mounted LPG Tank

25 litre underfloor mounted LPG gas tank installed, offering hassle free practicality with numerous benefits



wired for innovation

GPS Sargent CAT6 Tracker Pre-Installed (£95 Annual Subscription applicable) Auto-Sleeper motorhomes are protected

24/7 with the Sargent CAT 6 Tracker, Annual subscription fee of £95 is applicable.



Integrated Touch Screen Media Console with DAB Radio, Satellite Navigation and **Bluetooth® Connectivity**

Make your way to your holiday destination with ease and with the latest audio technology.



Truma Aventa Comfort (optional)

Enjoy a pleasant indoor climate thanks to the Truma Aventa Comfort roofmounted air conditioning system.

















Sleeping Options >>

Petite Yet Spacious

Nuevo EK

The most compact of motorhomes, which belies the space available inside this iconic model. The EK now its best ever specification and with the inclusion of a space saving and economical LPG gas tank our designers have massively increased internal and external storage space to boot. Quite simply the best just



Key Weights >>

- MTPLM 3500kg
- **MIRO** 2824kg
- Maximum User Payload 676kg
 Essential Habitation Equipment 17kg



Dimensions >>

- Vehicle Height (incl TV aerial) 2875mm
 Overall Width (mirrors extended) 2690mm
- Overall Length 5752mm











Bed Sizes >>

- Front Double 2100 x 1380mm/ 6′ 11″ x 4′ 6″
- Nearside Single 1900 x 700mm/ 6' 3" x 2' 4"
 Offside Single 1880 x 700mm/ 6' 2" x 2' 4"



Water Tanks >>

- Fresh Water Tank 102L
- Waste Water Tank 71L

Interior Layout >>







Watch the 2019 Nuevo EK video online at Auto-Sleepers.com and on our Youtube and





Vimeo channels.







of your home with our online virtual Tour.













A Bijou Residence

Nuevo ES

The most compact of motorhomes at 5.75m, which belies the space available inside this iconic model. The ES boasts its best ever specification and with the inclusion of a space saving and economical LPG gas tank our designers have massively increased internal and external storage space to boot. Quite simply the best just got even better.



Key Weights >>

- MTPLM 3500kg
- MIRO 2936kg
- Maximum User Payload 564kg
 Essential Habitation Equipment 17kg



Dimensions >>

- Vehicle Height (incl TV aerial) 3005mm
 Overall Width (mirrors extended) 2690mm
- Overall Length 5752mm











Bed Sizes >>

- Front Double 2100 x 1380mm/ 6' 11" x 4' 6"

- Nearside Single 1900 x 700mm/ 6' 3" x 2' 4"
 Offside Single 1800 x 900mm/ 5' 11" x 2' 11"
 Roof Bed 1940 x 1280mm/ 6' 4" x 4' 2"

Water Tanks >>

- Fresh Water Tank 102L
- Waste Water Tank 71L

Interior Layout >>



5752mm

Sleeping Options >>







Take a step inside the Auto-Sleepers Nuevo ES from the comfort of your home with our online virtual Tour.



Watch the 2019 Nuevo ES video online at Auto-Sleepers.com and on our Youtube and Vimeo channels.



















Broadway EKTB LP

The EK TB LP builds on the popularity of the Nuevo EK to deliver a truly spacious and comfortable model. A front lounge end kitchen model, the EK TB LP delivers on every front with a huge lounge, which converts quickly at night to provide a choice between full-length singles or a truly luxurious double bed.









Key Weights >>

- MTPLM 3500kg
- **MIRO** 2969kg
- Maximum User Payload 531kg
 Essential Habitation Equipment 17kg



Dimensions >>

- Vehicle Height (incl TV aerial) 2970mm
 Overall Width (mirrors extended) 2690mm
- Overall Length 6320mm



Bed Sizes >>


- Front Double 2100 x 1930mm/ 6′ 11″ x 6′ 4″
- Nearside Single 1930 x 700mm/ 6' 4" x 2' 4" Offside Single 1860 x 700mm/ 6' 2" x 2' 4"



Water Tanks >>

- Fresh Water Tank 102L
- Waste Water Tank 71L

Interior Layout >>







Watch the 2019 **Broadway EKTBLP video** online at Auto-Sleepers. com and on our Youtube and Vimeo channels.

Sleeping Options >>























Prestigious Comfort

Broadway EB

Epitomising pampered touring, the perfectly proportioned EB combines a superb feature washroom with a spacious lounge and kitchen without sacrificing practicality. The EB retains all the functionality and Maneuverability of a medium wheel base chassis, delivering total freedom to explore comfortably.









Key Weights >>

- **MTPLM** 3500kg
- **MIRO** 2981kg
- Maximum User Payload 519kg
 Essential Habitation Equipment 10kg



Dimensions >>

- Vehicle Height (incl TV aerial) 2970mm
 Overall Width (mirrors extended) 2690mm
- Overall Length 6320mm



Bed Sizes >>

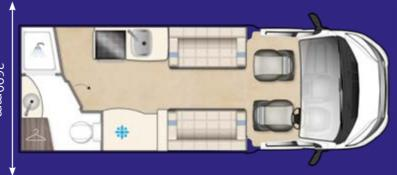
- Front Double 2100 x 1350mm/ 6′ 11″ x 4′ 5″
- Nearside Single 1930 x 700mm/ 6' 4" x 2' 4"
 Offside Single 1930 x 700mm/ 6' 4" x 2' 4"



Water Tanks >>

- Fresh Water Tank 102L
- Waste Water Tank 71L

Interior Layout >>





Sleeping Options >>

6320mm



Take a step inside the Auto-Sleepers Broadway EB from the comfort of your home with our online virtual Tour.



Watch the 2019 **Broadway EB video** online at Auto-Sleepers. com and on our Youtube and Vimeo channels.





















Prestigious Comfort

Broadway EK

The family friendly EK builds on the strengths of the EK TB LP, adding the flexibility of 2 travelling seats in the rear which allows for safe travelling for up-to 4 people in this perennially popular model. The bathroom offers ingenious space saving functionality whilst the fully appointed kitchen accommodates all of your culinary needs.









Key Weights >>

- **MTPLM** 3500kg
- **MIRO** 3081kg
- Maximum User Payload 419kg
 Essential Habitation Equipment 17kg



Dimensions >>

- Vehicle Height (incl TV aerial) 3005mm
 Overall Width (mirrors extended) 2690mm
- Overall Length 6320mm



Bed Sizes >>

- Front Double 2100 x 1840mm/ 6' 11" x 6' 0"
- Nearside Single 1930 x 680mm/ 6' 4" x 2' 3" Offside Single 1840 x 930mm/ 6' 0" x 3' 1"



Water Tanks >>

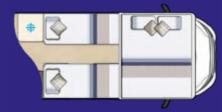
- Fresh Water Tank 102L
- Waste Water Tank 71L

Interior Layout >>



6320mm

Sleeping Options >>







Take a step inside the Auto-Sleepers Broadway EK from the comfort of your home with our online virtual Tour.



Watch the 2019 **Broadway EK video** online at Auto-Sleepers. com and on our Youtube and Vimeo channels.



















Classic French Bed

Broadway FB

Fixed French bed model on a 3500kg chassis which retains the absolute **luxury Auto-Sleepers are renowned for.** A generously proportioned front lounge blends through a fully featured kitchen into a luxurious feature bedroom. The FB also contains a spacious side washroom, which boasts a separate shower, all delivered across a flat level floor for full practicality.











Key Weights >>

- MTPLM 3500kg
- **MIRO** 3112kg
- Maximum User Payload 388kg
 Essential Habitation Equipment 25kg



Dimensions >>

- Vehicle Height (incl TV aerial) 2930mm
 Overall Width (mirrors extended) 2690mm
- Overall Length 7205mm



Bed Sizes >>

- Front Double 2100 x 1220mm/ 6′ 11″ x 4′ 0″
- **Rear Double -** 1940 x 1250mm/ 6' 4" x 4' 1"



Water Tanks >>


- Fresh Water Tank 102L
- Waste Water Tank 91L

Interior Layout >>



7205mm

Sleeping Options >>





Take a step inside the **Auto-Sleepers Broadway** FB from the comfort of your home with our online virtual Tour.



Watch the 2019 **Broadway FB video** online at Auto-Sleepers. com and on our Youtube and Vimeo channels.







Cutting Edge Engines >>

Auto-Sleepers 2019 Peugeot range motorhomes are fitted with Peugeot's BlueHDi 2.0L engines. BlueHDi is the name given to Peugeot's latest generation of fuel and environmentally efficient Diesel engines.

Generated from a world-famous diesel heritage and innovative, automotive engineering excellence, BlueHDi complies with Euro 6 emission standards to deliver a driving experience rich in power and performance but with exceptional fuel economy and CO₂ emissions.

BlueHDi engines meet Euro 6 standards thanks to Selective Catalytic Reduction (SCR) and Particle Filtration processes. A three stage cleansing process specifically targets the pollutants of diesel combustion, removing hydrocarbons and carbon monoxide, reducing nitrogen oxides by up to 90% and eliminating 99.9% of particulates:





- Stage One the oxidation catalytic converter eliminates the HC and the CO₂, transforming them into water (H₂O) and carbon dioxide
- **Stage Two** the SCR (Selective Catalytic Reduction) transforms the nitrogen oxides (NOx) into water and nitrogen (N₂), which is the main constituent of air (78%), due to the addition of AdBlue® (mixture of urea and
- Stage Three the Particulate Emission Filter eliminates 99.9% of the particulates by



BlueHDi delivers the cleanest diesel engine possible and exceptional fuel economy specification and refinement.

Underfloor Mounted LPG Tank >>

All 2019 Auto-Sleeper Peugeot Coachbuilts have a 25 litre underfloor mounted LPG gas tank installed, offering hassle free practicality with numerous benefits including:

- Readily available from 1000's of petrol stations throughout Great Britain and Europe.
- · Convenience personified, refilling them is as easy as filling the fuel tank
- No heavy bottles to lift, carry or manhandle
- No middle of the night change overs required
- Economical to use at approximately half the cost of cylinders, cost per litre typically only 60p
- Interior space saving, the tank is externally mounted to the underside of the Motorhome
- Easy read LED tank gauge and an Auto-Stop feature to prevent any chance of overfilling
- Reliable and safety proven, extensively tested for peace of mind and fully approved under European Whole Vehicle Type Approval Legislation.

Peace Of Mind On The Road >>

The standard safety featuresof the Auto-Sleepers 2019 Peugeot range include: ESP - Electronic Stability Program, ABS - Anti-lock Braking System with **EBA** - Emergency Braking Assistance, **EBFD** - Electronic Brake Force Distribution, disc brakes, passenger and driver's airbags, fuel supply safety cut off, driver's seat belt indicator and safety auto-reverse windows.

Cab Features >>





Bluetooth® Connectivity & Steering

Wheel Controls







6 Speed Manual Gearbox

Base Vehicle Specification

- · Turbo Diesel 160bhp Euro 6 manual engine
- Optional Fiat Ducato 130/150bhp Comfort-Matic Engine#
- Sargent CAT6 Vehicle Tracker Pre-Installed (£95 Annual Subscription Applicable)
- ESP, ABS brakes with EBA, EBFD as standard
- Alloy wheels* plus spare wheel & carrier
- Cruise control*
- · Cab air conditioning*
- · Colour co-ordinated front bumper and door handles##
- Integrated touch screen media console with DAB radio. Satellite Navigation and Bluetooth® connectivity &
- steering wheel controls*
- Battery isolator on ignition
- USB and Auxiliary input sockets Gloss black dashboard fascia
- Power assisted steering
- Single key central locking for cab and habitation door
- Driver and passenger airbags

- · Driver and passenger seat armrest
- Tyre pressure sensors
- · Wing mirror aerials
- · Electrically heated and adjustable door mirrors
- · LED daytime running lights
- Electric cab windows
- 12v socket
- UV filtering tinted glass
- Rear fog lights
- Front fog lights#

Exterior General

- · Space saving under-floor 25 litre LPG gas tank with LED level indicator
- Metalarte exterior door c/w sliding door flyscreen & central locking
- Full scratch and impact resistant GRP body with platinum sides including GRP Rear Panel with Hella LED Lights
- Opening wind-up sky-view window**
- Aluminium skirts

Interior General

- · Luxurious Valencia or Santani furniture with chrome fixtures and fittings
- · Panoramic wind-up opening rooflight Chrome grab handle with LED lights
- Privacy blinds & flyscreens to all opening windows
- Choice of Designer 'Catalan', 'Casa Milà' or 'Sagrada' fabrics providing luxurious interior soft furnishings
- High quality Reflex[™] foam upholstery

- Large external skirt locker (space saving under-floor mounted)
- Drop down access door to nearside seating
- Thule (Omnistor) roof mounted canopy awning*
- Colour reversing camera with rear view mounted LCD screen*
- 80W solar panel*
- LED strip awning light
- · Colour co-ordinated external TV socket

· Colour co-ordinated habitation curtains

- · Colour co-ordinated external gas BBQ point
- · Colour co-ordinated external
- 230v mains socket
- · Double-glazed opening windows with concertina blinds & flyscreens
- · Maxview TV aerial
- Electric slide-out entrance step with auto retract on engine start
- Rear mud-flaps
- Rear corner steadies

- with tiebacks and scatter cushions Removable interior carpets
- · LED spotlights and roof lighting with a power saving of up to 70%
- · Over locker LED mood lighting
- · Seat tops on gas struts and drop down access door to the under seat storage space (model specific)
- · Swivel cab seats on all front lounge models
- Over-cab storage compartments
- Spacious wardrobe
- Range of high & low-level storage lockers
- Cocktail cabinet with crystal wine glasses
- Freestanding table
- · Foot-well entry step with AS logo light
- · Smoke and carbon monoxide alarms
- · Fire extinguisher

Electrics + Plumbing

- · Sargent EC700 electrical system with LCD control panel
- Split charged leisure battery
- Four 230v sockets Two 12v sockets
- · Truma dual fuel combi blown air
- central heating and water heater · Truma Comfort air-conditioning#
- Truma iNet Control Box
- 102 Litre fresh water tank
- · 71 Litre waste water tank · Large bore waste pipework
- for efficient drainage · Whale or Truma auto-fill & separate manual filler for fresh water tank
- Drive Safe Regulator

Kitchen

- · Spacious and fully equipped with large
- slide out additional work surface • Dual fuel hob with 3 gas burners and an electric hot plate plus separate oven and grill
- · Dual level microwave oven
- · Large refrigerator with
- freezer compartment
- Motique kitchen splashback · Kitchen centre sink incorporating draining board and cutlery drying rack
- 12v extractor fan with down-lighters
- · Cutlery drawer
- · Kitchen roll holder Waste bin
- · Melamine crockery set & cooler bag

Bathroom

- · Combined shower and toilet compartment
- · Swing wall showers with integrated washbasin
- Vanity cupboard with mirrors
- · Separate shower cubicle
- (Broadway EB and Broadway FB)
- · Chrome fixtures and fittings · Storage cupboard
- Electric flush cassette toilet with separate header tank (model specific)
- · Anti slip shower mat
- Ducted blown air outlet
- Retractable clothesline (model specific) · Roof vent with flyscreen

Optional Upgrades >>

Premium Pack

- Integrated DAB Radio with **Satellite Navigation**
- · Alloy wheels Cab air conditioning

· Cruise control

- Thule (Omnistor) canopy awning Colour reversing
- camera with LCD screen
- 80W solar panel

Media Pack

- · Mecatronic 65cm Automatic Satellite System;
- Fully Automatic Tuning
- Receives transmissions from Astra 1, Astra 2, Astra 3 and Hothird
- Compatible with any SD/HD Free to air satellite receivers

Winter Pack

- · Concertina cab blinds in lieu of cab curtains
- Fresh & waste water tank heater blanket
- · Truma Combi heater upgrade · Wheel arch insulation blankets



Luxury Personified



Peugeot AL-KO Coachbuilts

Heritage and luxury with unrivalled finesse, nothing comes close to the all new Corinium: Three palatial layouts, AL-KO foundations and 2.35m body width for the ultimate touring experience...

Models

Min Berth



Max. Berth



Key Features



160bhp Peugeot Euro Engine



Drive with confidence the 2019 Auto-Sleepers range features powerful 160bhp engines as standard



Optional 130/150bhp Fiat Comfort-matic

Optional Fiat Ducato 130bhp or 150bhp Comfort-matic gearbox available on all Auto-Sleeper 2019 Peugeot models.



Media Pack

Enjoy entertainment on the move with the 2019 range of Peugeot AL-KO coachbuilts. The Corinium range comes with the Media Pack upgrade as standard



Grade 3 Fully Insulated

All our coachbuilts feature Grade III Classification for heating and thermal insulation.



80W Solar Panel

Be more self-sufficient and save money on your next holiday thanks to the included Solar Panel.



Underfloor Mounted LPG Tank

25 litre underfloor mounted LPG gas tank installed, offering hassle free practicality with numerous benefits



wired for innovation

GPS Sargent CAT6 Tracker Pre-Installed (£95 Annual Subscription applicable) Auto-Sleeper motorhomes are protected

24/7 with the Sargent CAT 6 Tracker. Annual subscription fee of £95 is applicable.



Integrated Touch Screen Media Console with DAB Radio, Satellite Navigation and **Bluetooth® Connectivity**

Make your way to your holiday destination with ease and with the latest audio technology.



Mehr Komfort für unterwegs

Truma Aventa Comfort (optional)

Enjoy a pleasant indoor climate thanks to the Truma Aventa Comfort roofmounted air conditioning system.

















Aspirational Decadence

Corinium FB

The Corinium FB offers aspirational decadence for the discerning owner looking for the space and comfort normally associated with a tag axle Motorhome, but crucially on an economically lighter AL-KO chassis. The front provides a spacious lounge with a fully featured kitchen leading into a spacious rear bedroom with a full width en-suite washroom



Key Weights >>

- MTPLM -3500kg/ 4000kg (Optional Chassis Upgrade)

- MIRO** 3207kg/ 3257kg
 Maximum User Payload 293kg/ 743kg
 Essential Habitation Equipment 17kg



Dimensions >>

- Vehicle Height (incl TV aerial) 2930mm
 Overall Width (mirrors extended) 2690mm
 Overall Length 7755mm











Bed Sizes >>

- Front Double 2210x1220mm 7'3"x4'0"
- **Rear Double** 1860 x 1300mm 6'1" x 4'3"



Water Tanks >>

- Fresh Water Tank 91L
- Waste Water Tank 71L

Interior Layout >>



7755mm

Sleeping Options >>





Take a step inside the Auto-Sleepers Corinium FB from the comfort of your home with our online virtual Tour.



Watch the 2019 Corinium FB video online at Auto-Sleepers.com and on our Youtube and Vimeo channels.



















Corinium Duo

For those interested in supreme luxury combined with single bed functionality, look no further than The Corinium Duo. Following on from the FB model, the Duo provides space and comfort normally associated with a tag axle Motorhome, but crucially on an economically lighter AL-KO chassis. The front provides a spacious lounge with a fully featured kitchen leading into a true flagship of a rear bedroom with spacious single beds and a full width en-suite washroom



Key Weights >>

- MTPLM -3500kg/ 4000kg (Optional Chassis Upgrade)
- MIRO** 3137kg/ 3187kg
 Maximum User Payload 363kg/ 813kg
 Essential Habitation Equipment 17kg





Bed Sizes >>

- Front Double 2210x1220mm 7'3"x4'0"
- **Nearside Single** 1860 x 780mm 6'1" x 2'7" Offside Single - 1860 x 780mm 6'1" x 2'7"



Water Tanks >>

- Fresh Water Tank 91L
- Waste Water Tank 71L

Interior Layout >>



7755mm

Sleeping Options >>





Take a step inside the **Auto-Sleepers Corinium Duo** from the comfort of your home with our online virtual Tour.



Watch the 2019 Corinium Duo video online at Auto-Sleepers.com and on our Youtube and Vimeo channels.















Home from Home Luxury

Corinium RB

The Corinium RB's arrangement of onboard facilities provides a spacious and functional layout which combined with the comfort of the luxurious rear island bed creates a true home-away from home experience. The front provides a spacious lounge with fully featured kitchen and washroom areas which lead onto the grand rear bedroom. All of this of course is built on an economically light AL-KO chassis.



Key Weights >>

- MTPLM -3500kg/ 4000kg (Optional Chassis Upgrade)

- MIRO** 3237kg/ 3287kg
 Maximum User Payload 263kg/ 713kg
 Essential Habitation Equipment 17kg



Dimensions >>

- Vehicle Height (incl TV aerial) 2900mm
 Overall Width (mirrors extended) 2690mm
- Overall Length 7755mm







**No Spare Wheel



Bed Sizes >>

- Front Double 2210x1220mm 7'3"x4'0"
- Rear Double 1940x1220mm 6'4"x4'0"



Water Tanks >>

- Fresh Water Tank 91L
- Waste Water Tank 71L

Interior Layout >>



Sleeping Options >>



7755mm



Take a step inside the Auto-Sleepers Corinium RB from the comfort of your home with our online virtual Tour.



Watch the 2019 Corinium RB video online at Auto-Sleepers.com and on our Youtube and Vimeo channels.





Cutting Edge Engines >>

Auto-Sleepers 2019 Peugeot range motorhomes are fitted with Peugeot's BlueHDi 2.0L engines. BlueHDi is the name given to Peugeot's latest generation of fuel and environmentally efficient Diesel engines.

Generated from a world-famous diesel heritage and innovative, automotive engineering excellence, BlueHDi complies with Euro 6 emission standards to deliver a driving experience rich in power and performance but with exceptional fuel economy and CO₂ emissions.

BlueHDi engines meet Euro 6 standards thanks to Selective Catalytic Reduction (SCR) and Particle Filtration processes. A three stage cleansing process specifically targets the pollutants of diesel combustion, removing hydrocarbons and carbon monoxide, reducing nitrogen oxides by up to 90% and eliminating 99.9% of particulates:





- Stage One the oxidation catalytic converter eliminates the HC and the CO₂, transforming them into water (H₂O) and carbon dioxide
- **Stage Two** the SCR (Selective Catalytic Reduction) transforms the nitrogen oxides (NOx) into water and nitrogen (N2), which is the main constituent of air (78%), due to the addition of AdBlue® (mixture of urea and
- Stage Three the Particulate Emission Filter eliminates 99.9% of the particulates by



BlueHDi delivers the cleanest diesel engine possible and exceptional fuel economy specification and refinement.

Underfloor Mounted LPG Tank >>

All 2019 Auto-Sleeper Peugeot Coachbuilts have a 25 litre underfloor mounted LPG gas tank installed, offering hassle free practicality with numerous benefits including:

- Readily available from 1000's of petrol stations throughout Great Britain and Europe.
- · Convenience personified, refilling them is as easy as filling the fuel tank
- No heavy bottles to lift, carry or manhandle
- No middle of the night change overs required
- Economical to use at approximately half the cost of cylinders, cost per litre typically only 60p
- Interior space saving, the tank is externally mounted to the underside of the Motorhome
- Easy read LED tank gauge and an Auto-Stop feature to prevent any chance of overfilling
- Reliable and safety proven, extensively tested for peace of mind and fully approved under European Whole Vehicle Type Approval Legislation.

Peace Of Mind On The Road >>

The standard safety featuresof the Auto-Sleepers 2019 Peugeot range include: ESP - Electronic Stability Program, ABS - Anti-lock Braking System with EBA - Emergency Braking Assistance, **EBFD** - Electronic Brake Force Distribution, disc brakes, passenger and driver's airbags, fuel supply safety cut off, driver's seat belt indicator and safety auto-reverse windows.

Cab Features >>





Wheel Controls









*Premium Pack #Optional

##Bumper only on Fiat Ducato chassis New for 2019

Base Vehicle Specification

- 3500kg MTPLM AL-KO wide track chassis
- · Optional 4000kg chassis upgrade#
- Turbo Diesel 160bhp Euro 6 engine Optional Fiat Ducato 130/150bhp
- Comfort-Matic Engine# · ESP, ABS brakes with EBA, EBFD as standard
- · Alloy wheels*
- · Fix and go emergency repair kit on light chassis
- · Optional spare wheel & tyre on light chassis#
- · Spare wheel standard on heavy chassis
- LED daytime running lights
- Cruise control*

- · Integrated touch screen media console with DAB radio, Satellite Navigation and Bluetooth® connectivity & steering wheel controls*
- Sargent CAT6 Vehicle Tracker Pre-Installed (£95 Annual Subscription Applicable)
- USB and Auxiliary input sockets
- · Gloss black dashboard fascia Battery Isolator on ignition
- Colour co-ordinated bumpers
- and door handles##

· Cab air conditioning*

- Single key central locking for cab and habitation door
- · Driver and passenger airbags
- Driver and passenger seat armrest
- Power assisted steering
- Wing mirror aerial
- Electrically heated and adjustable door mirrors
- · Electric cab windows
- 12v socket
- · UV filtering tinted glass
- · Rear fog lights
- Front fog lights#

Exterior General

- · Space saving under-floor 25 litre LPG gas tank with LED level indicator · Metalarte exterior door c/w sliding
- door flyscreen & central locking
- Full scratch and impact resistant GRP body with platinum sides including GRP Rear Panel with Hella LED Lights
- · Opening wind-up sky-view window**
- · Aluminium skirts

Interior General

- · Luxurious Valencia or Santani furniture with chrome fixtures and fittings
- · Panoramic wind-up opening rooflight
- · Chrome grab handle with LED lights Privacy blinds & flyscreens to all opening windows
- · Choice of Designer 'Catalan', 'Casa Milà' or 'Sagrada' fabrics providing luxurious interior soft furnishings

- · Colour reversing camera with rear view mounted LCD screen*
- · 80W solar panel*

canopy awning*

- · Drop down access door to nearside seating
- Large external skirt locker (space
- saving under-floor mounted)
- Colour co-ordinated external TV socket · Thule (Omnistor) roof mounted
- · Colour co-ordinated external gas BBQ point
- · LED strip awning light
- · Colour co-ordinated external
- 230v mains socket
- · Double-glazed opening windows with concertina blinds & flyscreens
- · Electric slide-out entrance step with auto retract on engine start
- · Rear corner steadies

High quality Reflex[™] foam upholstery

- · Colour co-ordinated habitation curtains with tiebacks and scatter cushions
- · Removable interior carpets
- · LED spotlights and roof lighting with a power saving of up to 70%
- · Seat tops on gas struts and drop down access door to the under seat storage space (model specific)
- · Over locker LED mood lighting

- · Swivel cab seats on all front lounge models
- Over-cab storage compartments
- Spacious wardrobe
- Range of high & low-level storage lockers
- Cocktail cabinet with crystal wine glasses
- · Freestanding table
- · Foot-well entry step with AS logo light
- · Smoke and carbon monoxide alarms
- · Fire extinguisher

Electrics + Plumbing

- · Sargent EC700 electrical system with LCD control panel
- · Split charged leisure battery
- Four 230v sockets
- Two 12v sockets
- · Truma dual fuel combi blown air central heating and water heater
- · Truma Comfort air-conditioning#
- · Truma iNet Control Box
- · 91 Litre fresh water tank
- 71 Litre waste water tank
- · Large bore waste pipework for efficient drainage
- · Whale or Truma auto-fill & separate manual filler for fresh water tank

Kitchen

- Spacious and fully equipped with large slide out additional work surface
- Motique splash back panel
- Dual fuel hob with 3 gas burners and an electric hot plate plus separate oven and grill
- · Dual level microwave oven
- · Cutlery drawer
- · Large refrigerator with freezer compartment
- 12v extractor fan with down-lighters
- · Kitchen centre sink incorporating draining board and cutlery drying rack
- · Kitchen roll holder & waste bin · Melamine crockery set & cooler bag

- **Bathroom**
- · Combined shower and toilet compartment (RB only)
- · Vanity cupboard with mirrors · Separate shower cubicle (FB & Duo models)
- · Electric flush cassette toilet with separate header tank
- · Chrome fixtures and fittings
- Storage cupboard
- Anti slip shower mat · Ducted blown air outlet
- LED lighting
- · Roof vent with flyscreen

Optional Upgrades >>

Premium Pack

- Integrated DAB Radio with **Satellite Navigation**
- · Alloy wheels Cab air conditioning · Cruise control
- · Thule (Omnistor) canopy awning
- Colour reversing camera with LCD screen
- 80W solar panel

Media Pack

- · Mecatronic 65cm Automatic Satellite System;
- Fully Automatic Tuning
- Receives transmissions from Astra 1, Astra 2, Astra 3 and Hotbird
- Compatible with any SD/HD Free to air satellite receivers

Winter Pack

- · Concertina cab blinds in lieu of cab curtains
- Fresh & waste water tank heater blanket · Truma Combi heater upgrade
- · Wheel arch insulation blankets









Mercedes Coachbuilts

Lavish styling combined with exceptional specification and unrivalled driving performance all built on the Mercedes motorhome chassis for the **ultimate in touring luxury.** All Mercedes Coachbuilts come with the option of having the best fully automatic gearbox available on a motorhome.

Models

Min Berth



Max. Berth



Key Features









163BHP Mercedes Euro Engine

Drive with confidence, the 2019 Mercedes coachbuilt range features powerful 163bhp engines as standard. Fully Automatic 7-Speed Gearbox* Mercedes coachbuilt models can

be fitted with Mercedes' latest 7-speed automatic gearbox as part of the premium pack upgrade.

Truma Aventa Comfort (optional)

Enjoy a pleasant indoor climate thanks to the Truma Aventa Comfort roofmounted air conditioning system.



Grade 3 Fully Insulated

All our coachbuilts feature Grade III Classification for heating and thermal insulation.



80W Solar Panel

Be more self-sufficient and save money on your next holiday thanks to the included Solar Panel.



Underfloor Mounted LPG Tank

25 litre underfloor mounted LPG gas tank installed, offering hassle free practicality with numerous benefits



wired for innovation

GPS Sargent CAT6 Tracker Pre-Installed (£95 Annual Subscription applicable)

Auto-Sleeper motorhomes are protected 24/7 with the Sargent CAT 6 Tracker. Annual subscription fee of £95 is applicable.



NCC Approved & Full UK Specification

- Rigorously tested
- Is safe & legal for use on UK roads
- Has met all NCC approval standards
- Is certified safe for you & your family



The MBUX infotainment system with 7-inch touchscreen

State-of-the-art MBUX technology debuts in the 2019 Mercedes coachbuilts. It offers intuitive touch control and enables Mercedes PRO connect services.

















Quintessential Luxury

Bourton

The Bourton builds on the popularity of the Stanton to deliver a spacious model that does not compromise on its front lounge end kitchen layout. The Bourton has an extraordinarily spacious lounge quickly converts into either full-length singles or a truly palatial double bed. The Mercedes chassis is renowned for its driving comfort and the optional fully automatic gearbox makes it the perfect base vehicle for a luxuriously specified flagship range.











Key Weights >>

- MTPLM -3500kg
- MIRO** 2983kg
- Maximum User Payload 517kg
 Essential Habitation Equipment 17kg



Dimensions >>

- Vehicle Height (incl TV aerial) 2860mm
 Overall Width (mirrors extended) 2660mm
 Overall Length 6485mm



Bed Sizes >>

- Front Double 2100 x 1920mm/ 6′ 11″ x 6′ 4″
- Nearside Single 1920 x 730mm/ 6' 4" x 2' 5"
 Offside Single 1920 x 730mm/ 6' 4" x 2' 5"



Water Tanks >>

- Fresh Water Tank 62L
- Waste Water Tank 53L

Interior Layout >>





Sleeping Options >>



6485mm



Take a step inside the Auto-Sleepers Bourton from the comfort of your home with our online virtual Tour.



Watch the 2019 Bourton video online at: auto-sleepers.com and on our Youtube & Vimeo channels.



















Award Winning Classic

Winchcombe

The Bourton builds on the popularity of the Stanton to deliver a spacious model that does not compromise on its front lounge end kitchen layout. The Bourton has an extraordinarily spacious lounge quickly converts into either full-length singles or a truly palatial double bed. The Mercedes chassis is renowned for its driving comfort and the optional fully automatic gearbox makes it the perfect base vehicle for a luxuriously specified flagship range.









Key Weights >>

- MTPLM 4100kg
- MIRO** 3258kg
- Maximum User Payload 842kg
 Essential Habitation Equipment 25kg



Dimensions >>

- Vehicle Height (incl TV aerial) 2860mm
 Overall Width (mirrors extended) 2780mm
 Overall Length 7330mm



Bed Sizes >>

- Front Double 2100 x 1270mm/ 7' 3" x 4' 0"
- Nearside Single 1940 x 700mm/ 6' 4" x 2' 4"
 Offside Single 1900 x 700mm/ 6' 3" x 2' 4"

Water Tanks >>

- Fresh Water Tank 91L
- Waste Water Tank 71L

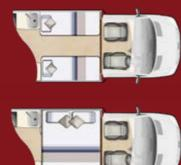
Interior Layout >>



7330mm

Take a step inside the Auto-Sleepers Winchcombe

Sleeping Options >>





Watch the 2019 Winchcombe video online at: auto-sleepers.com and on our Youtube & Vimeo channels.







from the comfort of

your home with our

online virtual Tour.









Traditional French Bed

Malvern

The Malvern combines the absolute comfort of the fixed French bed and the stylish luxury that Auto-Sleeper are renowned for. This practical layout offers a liberally proportioned front lounge, which easily converts into a large double bed. The Malvern also comes equipped with a fully appointed kitchen that is perfect for entertaining friends and family alike. The piece-de-resistance of the Malvern is the luxurious bedroom with a spacious side washroom which boasts a large separate shower.











Key Weights >>

- **MTPLM** 4100kg
- MIRO** 3241kg
- Maximum User Payload 859kg
 Essential Habitation Equipment 17kg



Dimensions >>

- Vehicle Height (incl TV aerial) 2860mm
 Overall Width (mirrors extended) 2780mm
 Overall Length 7330mm



Bed Sizes >>

- Front Double 2210 x 1220mm/ 7' 3" x 4' 0"
- **Rear Double** 1980 x 1370mm/ 6' 6" x 4' 6"



Water Tanks >>

- Fresh Water Tank 91L
- Waste Water Tank 78L

Interior Layout >>



Sleeping Options >>





Take a step inside the Auto-Sleepers Malvern from the comfort of your home with our online virtual Tour.



Watch the 2019 Malvern video online at Auto-Sleepers.com and on our Youtube and Vimeo channels.

















Fixed Bed Ensuite

Burford

The Burford offers aspirational decadence for the discerning owner looking for the space and comfort normally associated with a tag axle Motorhome but crucially on an economically lighter rear wheel drive single axle Mercedes chassis. The front provides a spacious lounge with a fully featured kitchen leading into a spacious rear bedroom with a full width en-suite washroom. The Mercedes offers unprecedented driving comfort and is feature packed with computerised driving aids ensuring that even the longest journey is a pleasure.













Key Weights >>

- MTPLM 4100kg
- MIRO** 3473kg
- Maximum User Payload 627kg
 Essential Habitation Equipment 17kg



Dimensions >>

- Vehicle Height (incl TV aerial) 2880mm
 Overall Width (mirrors extended) 2780mm
 Overall Length 7920mm



Bed Sizes >>

- Front Double 2210 x 1220mm/ 7' 3" x 4' 0"
- **Rear Double -** 1860 x 1300mm/ 6′ 1″ x 4′ 3″



Water Tanks >>

- Fresh Water Tank 91L
- Waste Water Tank 91L

Interior Layout >>











Take a step inside the **Auto-Sleepers Burford from** the comfort of your home with our online virtual Tour.



Watch the 2019 Burford video online at Auto-Sleepers.com and on our Youtube and Vimeo channels.

















Burford Duo Twin Bed Ensuite Duo

The Burford Duo offers aspirational decadence for the discerning owner looking for the space and comfort normally associated with a tag axle Motorhome but crucially on an economically lighter rear wheel drive single axle Mercedes chassis. The front provides a spacious lounge with a fully featured kitchen leading into a true flagship of a rear bedroom with spacious single beds and a full width en-suite washroom, whilst the Mercedes offers unprecedented driving comfort and is feature packed with computerised driving aids ensuring even the longest journey is a pleasure.













Key Weights >>

- **MTPLM** 4100kg
- MIRO** 3403kg
- Maximum User Payload 697kg
 Essential Habitation Equipment 17kg



Dimensions >>

- Vehicle Height (incl TV aerial) 2880mm
 Overall Width (mirrors extended) 2780mm
 Overall Length 7920mm



Bed Sizes >>

- Front Double 2210 x 1220mm/ 7' 3" x 4' 0"
- Nearside Single 1860 x 780mm/ 6' 1" x 2' 7"
- Offside Single 1860 x 780mm/ 6' 1" x 2' 7"



Water Tanks >>

- Fresh Water Tank 91L
- Waste Water Tank 91L

Interior Layout >>





Sleeping Options >>





Take a step inside the **Auto-Sleepers Burford Duo** from the comfort of your home with our online virtual Tour.



Watch the 2019 Burford Duo video online at Auto-Sleepers. com and on our Youtube and Vimeo channels.







Specification >

The Best Sprinter Of All Time >>

Better. Connected.

The 2019 Auto-Sleepers Mercedes-Benz range is built on the all new Sprinter Chassis; The most intelligent, powerfully connected van the world has ever seen. The result of Mercedes continuous development process of ensures that the new class leading Sprinter is even more advanced, even more flexible, even safer and even more economical.


Mercedes-Benz User Experience (MBUX) State-of-the-art MBUX technology debuts

in the new Sprinter. Fitted as standard with a high resolution 7-inch touchscreen, it offers intuitive touch control and enables Mercedes PRO connect services.

Your Safety Is Our Highest Priority.

The new Sprinter leads the way when it comes to safety and security, with a powerful suite of standard features - including Active Brake Assist as well as a reassuring alarm, double lock and visible VIN.

Even Better Features >>



Keyless Start Start your vehicle at the push of a button



Electric Parking Brake Parking brake operated simply and conveniently via a button.



offering intuitive controls and Mercedes PRO connect services.



Multi-Function Steering A high resolution 7" touchscreen Wheel with Gearshift Paddles All controls, all in one place, for a streamlined cabin and safe operation while driving.




Crosswind Assist & Adaptive ESP® Our Mercedes Coachbuilts feature the latest technology to help keep you safe on the road.



This feature automatically dedims full beam at night.



DAB Radio The new Sprinter is the first to **Control System** tects oncoming vehicles and recieve DAB radio as standard Stringent Euro 6 emissions



3rd Generation SCR Emission standard is met with the aid of the SCR (Selective Catalytic Reduction) technology.

Underfloor Mounted LPG Tank>>

All 2019 Auto-Sleeper Mercedes Coachbuilts have a 25 litre underfloor mounted LPG gas tank installed, offering hassle free practicality with numerous benefits including -

- Readily available from 1000's of petrol stations throughout Great Britain and Europe.
- Convenience personified, refilling them is as easy as filling the fuel tank
- No heavy bottles to lift, carry or manhandle

- No middle of the night change overs required
- Economical to use at approximately half the cost of cylinders, cost per litre typically only 60p
- Interior space saving, the tank is externally mounted to the underside of the Motorhome
- Easy read LED tank gauge and an Auto-Stop feature to prevent any chance of overfilling
- Reliable and safety proven, extensively tested for peace of mind and fully approved under European Whole Vehicle Type Approval Legislation.

Base Vehicle Specification

- Next Generation Euro 6.2 turbo diesel 163bhp engine
- Optional upgrade to V6 190bhp engine#
- Optional 7-speed fully automatic gearbox# Sargent CAT6 Vehicle Tracker Pre-Installed (£95 Annual Subscription Applicable)
- Alloy wheels* plus spare wheel & carrier
- Cruise control*
- Cab air conditioning*
- ESP with active skid control

- MBUX infotainment system with 7-inch touchscreen featuring Apple CarPlay, Android Auto, DAB radio and Satellite Navigation Upgrade*
- ABS brakes with EBD
- · Black high gloss dashboard fascia
- Colour co-ordinated bumpers
- Single key central locking for
- cab and habitation door Electrically heated and
- adjustable door mirrors

- Electric cab windows
- · Front fog lights#
- Rear fog lights
- Lockable glove box
- 12v socket
- UV filtering tinted glass
- Driver and passenger airbags
- Driver and passenger seat armrest
- · Power assisted steering

Exterior General

- · Metalarte exterior door c/w sliding door flyscreen & central locking
- 25 Litre underfloor mounted LPG gas tank • Full GRP body including roof and rear panel
- · Full scratch and impact resistant GRP body with platinum sides including GRP Rear Panel with Hella LED Lights
- Skyview wind-up opening rooflight**

- Aluminium skirts

- (under-floor mounted)
- · Drop down access door to nearside seating
- Colour reversing camera with rear view mounted LCD screen*
- 80W solar panel³
- Thule (Omnistor) roof mounted canopy awning
- · LED strip awning light

· Large external skirt locker

- Colour co-ordinated external TV socket
- · Colour co-ordinated external gas BBQ point
- · Colour co-ordinated external 230v mains socket
- · Double-glazed opening windows with concertina blinds & flyscreens
- · Maxview TV aerial
- Electric slide-out entrance step with
- auto retract on engine start
- Rear mud-flaps
- · Rear corner stea

Interior General

- Luxurious Santani or Valencia furniture with chrome fixtures and fittings
- Panoramic wind-up opening rooflight** Privacy blinds & flyscreens to
- all opening windows · Choice of Designer 'Catalan', 'Casa Milà' or 'Sagrada' fabrics providing
- luxurious interior soft furnishings High quality Reflex™ foam upholstery
- · Colour co-ordinated habitation curtains with tiebacks and scatter cushions
- · Chrome grab handle with LED lights
- Removable interior carpets LED spotlights and roof lighting with
- a power saving of up to 70%
- Over locker LED mood lighting
- Seat tops on gas struts and drop down access door to under-seat
- storage space (model specific) • Swivel cab seats on all front lounge models
- Over-cab storage compartments
- Spacious wardrobe

- Range of high & low-level storage lockers Cocktail cabinet with crystal wine glasses
- Freestanding table
- Foot-well entry step with AS logo light · Smoke and carbon monoxide alarms
- · Fire extinguisher
- · Foot-well entry step with AS logo light • Smoke and carbon monoxide alarms
- Fire extinguisher

Electrics and Plumbing

- · Sargent EC700 electrical system with LCD control panel
- Split charged leisure battery
- Four 230v sockets
- · Two 12v sockets
- · Truma dual fuel combi blown air central heating and water heater
- · Truma iNet Control Box
- · Truma Aventa Comfort air-conditioning
- · Large underslung fresh water tank (model specific)
- · Large underslung waste water tank (model specific)
- Large bore waste pipework for efficient drainage
- · Whale or Truma auto-fill & manual filler points for fresh water tank
- Drive Safe Regulator

Kitchen

- · Spacious and fully equipped with large
- slide out additional work surface · Dual fuel hob with 3 gas burners and an
- electric hot plate plus separate oven and grill Dual level microwave oven
- · Cutlery drawer • 12v extractor fan with down-lighters
- Motique kitchen splashback
- Large refrigerator with
- freezer compartment Kitchen centre sink incorporating draining board and cutlery drying rack
- Kitchen roll holder
- · Waste bin

Bathroom

- Swing wall showers with integrated washbasin
- Separate shower cubicle (Malvern, Winchcombe, Burford and Burford duo)
- · Electric flush cassette toilet with
- · Chrome fixtures and fittings
- Storage cupboard
- Anti slip shower mat
- Ducted blown air outlet
- · Melamine crockery set & cooler bag

Optional Upgrades >> Premium Pack

- 7-Speed fully automatic gearbox
- with 7-inch touchscreen featuring Apple CarPlay, Android Auto, DAB radio and **Satellite Navigation Upgrade**
- · Alloy wheels
- Cruise control
- with LCD screen*
- 80W solar panel

- Combined shower and toilet compartment
- Vanity cupboard with mirrors
- separate header tank

- LED lighting Retractable clothes line (model specific)
- · Roof vent with flyscreen

- MBUX infotainment system
- · Cab air conditioning
- Thule (Omnistor) canopy awning · Colour reversing camera

Winter Pack

- · Versatile all season insulating silver screen in lieu of cab curtains
- · Fresh & waste water tank heater blanket
- Truma Combi heater upgrade · Wheel arch insulation blankets

Media Pack

· Mecatronic 65cm Automatic Satellite System;









Your Motorhome. Your Way.

Auto-Sleepers have been hand-crafting motorhomes to stand the test of time for over 55 years and we believe that your motorhome should be tailored to be exactly how you want it. That's why we offer numerous personalisation options to enable you to customise your vehicle to meet your requirements.

Roof Options >>

Peugeot and Mercedes-Benz coachbuilt models are available with a choice of two roof options, available at no extra cost.



Low ProfileThe lowline roof is available with either a large opening skyview rooflight or additional locker storage.



Luton
The overcab luton offers additional sleeping accomodation for two people. Not available on Corinium range.

Fabric Options >>

Every Auto-Sleeper comes with a choice of colourways from the latest range of handpicked Belgian 'Catalan', 'Casa Milà' or 'Sagrada' fabrics, providing a luxurious finish for that added personal touch.



Casa Milà NEW



Seating Options >>

Selected Coachbuilt models are available with the option of two rear seating configurations. Choose from either twin benches, creating a spacious lounge or additional rear travelling seats**, which allow for extra passengers to be transported in the rear safely.





Seat Belt Safety >>

Seat belts for the front cab seats in motorhomes have always been installed by the base vehicle manufacturer since the law required them to do so and wearing them is a legal requirement whenever the vehicle is being driven.

Seat belts in the rear of a motorhomes however is more complicated; where a designated travelling seat is available it must be used, however, where there isn't one it's not illegal to travel in the rear without wearing one at present, although this could well change in the future

In the interests of everyone's safety and peace of mind, Auto-Sleepers always recommend when travelling in the rear of a motorhome, it should be in a designated travelling seat with the three point seatbelts in use.

Look out for the red seat-belt symbol next to the layout to indicate the availability of designated rear travel seats which have been tested and approved as fully compliant with European whole vehicle type approval for your total safety and peace of mind.



Situation	Front Seat	Rear Seat	Responsibility
Driver	Seat belt must be worn if fitted	-	Driver
Child under 3 years of age	Seat belt must be worn if fitted	Correct child restraint must be used	Driver
Child from 3rd birthday up to 135cm in height or 12th birthday, whichever they reach first.	Correct child restraint must be used	Correct child restraint must be used where seatbelts are fitted. Must use adult belt in rear seat if correct child restraint is not available.	Driver
Child 12 or 13 years of age or over 135cm in height	Seat belt must be worn if fitted	Seat belt must be worn if fitted	Driver
Adult passengers	Seat belt must be worn if fitted	Seat belt must be worn if fitted	Passenger





Grade 3 Insulation



All Year Round Comfort >>

All models in the 2019 Auto-Sleepers motorhome range meet the NCC EN1646-1 Grade III classification for heating and thermal insulation, meaning every 2019 model excels in any environment to deliver luxurious year round touring comfort.

The classification was achieved after completing rigorous testing inside Truma's state of the art Cold Chamber facility in Derby, where the vehicles were subjected to extreme temperatures of -15°C which is extremely challenging for an all steel body to overcome as it absorbs the cold and fights the heating system.

In order to achieve Grade III status, the centre of the interior must achieve a minimum temperature of +20°C within a 4 hour period despite the freezing temperatures surrounding the vehicle throughout the test. Auto-Sleepers new tank heater blankets, which form part of the new winter pack, allow for free flowing water meaning Auto-Sleeper will excel in any environment for true Motorhoming freedom.



AdBlue® >

Advanced Emissions Control For Diesel Engines >>

Auto-Sleepers 2019 motorhome range engines will feature Selective Catalytic Reduction (SCR) using AdBlue*, a water/ urea based additive which is stored in a tank (like diesel fuel), however, unlike fuel it is not injected into the engine, but directly into a specially modified part of the vehicle's exhaust. This begins a chemical reaction which removes the polluting oxides of nitrogen (NOx), converting them into harmless oxygen and nitrogen in a process known as Selective Catalytic Reduction, or SCR for short. SCR is only applicable to diesel engines and the more economically you drive, typically, the less AdBlue® you will use.

Easy AdBlue® Filling >>

Access from the outside to the AdBlue refill located under the fuel filler.





How will I know if the system needs topping-up? >>

A series of warnings will be given via the driver information system, accompanied by advice/messages. The first message is displayed when the remaining range is approximately 1,500 miles, and is repeated every 62 miles until the range reaches 1,000 miles, at which point the warning turns amber. This warning is repeated every 31 miles and is accompanied by an audible tone. If these warnings are not acted upon, the warning turns red; once this happens the motorhome will not restart once the ignition is turned off. This is not a fault, but a required feature of the system. If this stage is reached the system will need a full top-up before the motorhome can be restarted. Further information is available in the vehicle handbook.

• If small quantities of AdBlue®

come into contact with the

Important Information >>

- AdBlue® is not a fuel additive. This is why there is a separate AdBlue® tank
- If you put AdBlue® in your fuel tank by mistake, please do not start the engine, but contact a retailer for help
- Put only AdBlue® in the AdBlue® tank; do not fill the AdBlue® tank with any other liquids
- Prevent anything from contaminating AdBlue®
- ny other liquids vehicle's paintwork, for example, wipe them off and if necessary rinse the area with water

Fiat

* Models built on a Fiat chassis will not feature SCR using AdBlue®, utilising NOX Trap technology instead

Comfort-matic Gearbox

Automatic Comfort >>

Optional Fiat Ducato 130/150bhp Comfort-Matic Gearbox on all Auto-Sleeper 2019 Peugeot Models Comfort-Matic, the gearbox that ensures an easy, fuel-efficient drive and respects the environment. The robotic gearbox works for you, offering the strength and precision of a manual gearbox, with the comfort and ease of an automatic gearbox. The Comfort-Matic also comes with a number of special features designed specifically for motorhomes. With the Comfort-matic installed all that is left to do is enjoy!

Please note: Colour co-ordinated door handles not available on Fiat Chassis Models







Wiring solutions that power innovation>>

For 2019 Auto-Sleeper Motorhomes feature the latest tracking technology and electrical systems from innovative UK electrical manufacturer Sargent. Sargent Electrical Services is a family business founded in 1991, based in Beverley, East Yorkshire. Initially producing bespoke electrical wiring harnesses and associated cable assemblies, the product line rapidly expanded and now includes complete electrical systems for caravans and motor homes through to comprehensive building wiring solutions supplying systems for office, hospital, airports & retail sectors. We employ in excess of 135 people, providing a full design and manufacturing service including system integration.

Secure and Safe >>

For even greater peace of mind 2019 Auto-Sleeper motorhomes are pre-installed with a Sargent CAT 6 Tracker. The Thatcham Category 6 approved, proactive tracker protects your vehicle and onboard possessions 24/7.

The tracker is subject to an annual subscription of £95. Subscribe today for added peace of mind and benefit from discounts on your motorhome insurance.

You're in Control >>

A new addition for 2019, Auto-Sleepers are fitted with Sargent's EC700 LCD Control panel allowing you to easily monitor and control your motorhome's onboard systems. This functional all-in-one panel makes it simple to manage your battery, water and heating so that you can spend more time enjoying your trips away.

Media Pack >





Home Entertainment On The Move >>

Press and go, the convenience of having all your TV channels ready to watch in an instant with the Auto-Sleepers' Media Pack. The pack features the Mecatronic ASR 650 Automatic Satellite System, a versatile portable or roof mountable satellite system providing you with TV and radio coverage throughout the UK and Europe.

Fully automatic >>

Includes a compact and easy to use LED control box, powered by your receiver, to automatically locate the correct satellite with a single button-press. Complete with operation manual, set up guide and 2 year warranty.

Key Features: >>

- This latest model is equipped with a 2 position unit Astra 1 (19.2°E), Astra 2 (28°E)
- Twin LNB as Standard. For use with PVR's, SKY+™ or 2 receivers in different locations
- Fully Automatic: Includes a compact control box to automatically locate the correct satellite with a single button-press
- · Clear and easy to use LED control box
- · Powered by your receiver
- · A 65cm offset dish giving this satellite an increased range
- · All weather resistant and robust casing
- · Complete with operation manual & set up guide
- · Compatible with any SD/HD Free to air satellite receiver

Media Pack^{DX}

Cutting-edge technology >>

The Auto-Sleepers Media PackDX Upgrade features Oyster's New Cytrac DX® Satellite System. The innovative antenna technology that facilitates the enormous reception range forms the heart of the Cytrac DX® system. It comprises 1016 interlinked single antennas arranged in a honeycomb pattern. This results in a reception range that is several hundred kilometres larger than that of anequally-sized flat-dish antenna.

The light-weight Cytrac DX® system is only 14cm high. Thanks to its compact design, it fits onto almost any vehicle roof. Its robust exterior unit is made of cast aluminium and requires only little space as it rotates in open position only. The system is mechanically reinforced to resist even strong gusts of wind. Its surfaces are made of highly weather-resistant PC-ASA plastic to shed off hail without taking any damage. A hail cover is therefore obsolete.

Operating the Cytrac DX® system is easy and intuitive as it automatically aims itself at the selected satellite.

Key Features: >>

- Small, compact antenna for space-saving installation on the vehicle roof
- Fully automated satellite searching and aiming in 30 to 60 seconds
- LEM technology for reduced search times (system stores last elevation angle)
- Automatic retraction at vehicle start

- High-quality craftsmanship and durable materials
- Solid, reliable design using PC-ASA plastic that even resists hail





More Comfort On Tour With Truma







Aventa Air Conditioning System >>

Peugeot van conversions, coachbuilts and Mercedes coachbuilts all have the option of having an Aventa Eco Air Conditioning system installed. The Truma roof air conditioner excels with its performance power – Although being especially efficient and economical in consumption the Aventa turns the vehicles into a feel good zone thanks to its high performance. The powerful cooling capacity ensures this on hot summer days. In cool nights the economical heat pump function (2 ventilation steps) for pleasant temperatures. At the same time the air is not only dehumidified, but also cleaned by a new honeycombed air filter.

The integrated sleep-mode reduces speed of the ventilator in the night and so by very silent air distribution a particular smooth running of the air conditioner is acheived. The single adjustable air-outlets offer various possibilities to dispense the conditioned air in the vehicle.

Truma iNet System >>

More comfort on the move in a new dimension: The Truma iNet System enables the Combi heater and Truma air conditioning systems to be remotely controlled anywhere and anytime; be it on the ski slopes, at the beach or when hiking. The Truma iNet System allows you to control the units easily and simply via the Truma app from wherever you are, and to query the current device and vehicle status. This makes camping much more easy, comfortable and safe

Truma Combi CP plus >>

Just set your own comfort zone with the Combi CP plus boiler from Truma. The Combi CP provides heating and hot water boiler in one device and the practical turn-and-push controls of the digital control panel make operation of the system really easy.

You can intuitively select the required room or water temperature, and the Boost function offered by the CP plus adds real value: it warms the water even faster, and heats the leisure vehicle to a pleasant temperature – at the push of a button.

This digital high performer even lets you determine the energy source, adjust the fan, or programme the functions of your Combi heater or air conditioning unit by times.



Safe Heating \ On The Move \

Drive Safe Regulator >>

For 2019 all Auto-Sleeper models feature an innovative gas pressure regulator from Truma. It offers its users a safe and convenient supply of gas when on the move. With an integrated gas flow monitor, you can use your liquid gas heater whilst driving.

How safe is it to operate a gas system for heating while you are on the move? Truma has the answer: for years, we have been further developing technical standards for protective devices that enable heating whilst driving; and now we have also incorporated a crash sensor into our new generation of gas pressure regulation systems.

This sensor even responds to accidents that take place at low impact speeds of 15–20 km/h, closing the gas supply before damage can be caused to the lines or devices.

So you can arrive at your destination with everyone feeling relaxed, reassured, and safe. Truma gas pressure regulation systems offer everything required to ensure safe heating on the move, throughout the whole of Europe.

For further information on Truma products please vist: https://www.truma.com/uk/en/home/





www.asoc.uk.com >>

The Auto-Sleepers Owners' Club was formed in 1989 and now has a membership exceeding 2,400. Closely allied with the Company, membership of the Club is open to all Auto-Sleepers owners.

Benefits include a monthly newsletter and rallies throughout the year, both at home and abroad. Enquiry forms are available through the Company or by visiting the club website.



Service >

Auto-Sleepers Aftercare & Service Centre >>

The Auto-Sleepers Service Centre caters specifically for the needs of the motorhome and caravan owner. Located on site at the Auto-Sleepers factory in Willersey, Worcestershire, we offer mechanical and conversion servicing, accident and insurance repairs, annual habitation checks, MOT testing, accessory fittings, modifications and refurbishments.

The Service centre has also been granted Approved Workshop status by the NCC. The Approved Workshop Scheme is a joint enterprise between the NCC (National Caravan Council), The Caravan Club and The Camping and Caravanning Club. It is the benchmark for motorhome and touring caravan servicing. To comply with the Scheme's rigorous standards Auto-Sleeper have invested heavily in training and additional equipment, along with a purpose designed computer system.

To find out more about motorhome servicing please visit: http://www.auto-sleepers.com/motorhome-servicing/

To find out more about caravan services here please visit: http://www.auto-sleepers.com/caravan-servicing/

Auto-Sleepers Parts Department >>

The Auto-Sleepers Parts Department aims to provide parts for Auto-Sleepers old and new. When contacting this Department, customers should have to hand the Auto-Sleepers production number of their vehicle. We endeavour to provide parts for older vehicles, but are unable to guarantee to supply parts that are no longer manufactured by our suppliers.

Contact Us >>

Opening hours:

Mon - Thurs : 7:30am - 5pm Fri: 7.30am-3pm Sat-Sun: Closed

Service Department

+44 (0) 1386 853511

Parts Department

+44 (0) 1386 842630





Warranty >

Auto-Sleepers Conversion Warranty >>

You can be confident about owning an Auto-Sleepers, because we are confident about the way in which we build them. The conversion work of every Auto-Sleepers is covered by our own three year warranty* scheme plus and an additional three year water ingress warranty*. The cover is not restricted to mileage and protects all aspects of the conversion. Terms and conditions apply, please refer to your handbook for further information.

Mercedes-Benz Warranty >>

The base of your motorhome is covered by Mercedes-Benz. You are covered by a 3 year, unlimited mileage warranty (terms and conditions apply, please refer to the chassis manufacturers handbook for details).

Mobilovan UK

MobiloVan UK keeps the Mercedes-Benz Van Owner On The Road For Thirty Years - Mercedes vans first registered after 1st October 2012. To benefit from MobiloVan UK, the owner must have the van regularly serviced by a Mercedes-Benz service partner. Even if it is a used van or a service has been missed, with each new service the van is automatically entitled to MobiloVan UK cover again, for up to 30 years.

MobiloVan UK also offers special mobility services in the event of a workshop visit arising from a warranty claim or goodwill gesture during the first three years after the van was initially registered.

Europe-Wid

MobiloVan UK cover applies throughout Europe even in a remote lane in Spain. Wherever there is a road, MobiloVan UK cover applies. A Europe-wide network of approximately 3,000 authorised Mercedes-Benz service partners makes this possible. And should it take a little longer to repair the vehicle, the owner can keep on the move thanks to the wide-ranging MobiloVan UK mobility services.

Technical Breakdowns Or Starting Problems

For three years after the initial registration of a Mercedes van, MobiloVan

UK will keep it on the move in the event of a technical breakdown or starting problems. Subsequently the mobility guarantee is extended after each service by an authorised Mercedes-Benz service partner – up to maximum of 30 years.

Minor Mishaps Or Driver Error

For three years after the initial registration of a Mercedes-Benz van MobiloVan UK will cover the following:

- Wrong fuel or out of fuel
- Lost or locked keys
- Two or more flat tyres
- Road traffic accident
- Vandalism and attempted theft

Workshop Visits For Warranty Repairs Of Over Two Hours

In the case of warranty claims or goodwill gestures in the 3 years following first registration of a Mercedes van the owner will be entitled to MobiloVan UK mobility services if the repair work exceeds 2 hours.

Peugeot Warranty >>

All motorhomes first registered in the UK and purchased from a UK Peugeot Approved Manufacturer benefit from a Peugeot 3 Year unlimited mileage warranty and an 3 year paint guarantee provided by the Peugeot Dealer Network in the UK.

This additional warranty carries a mileage limit of 100,000 miles from first registration and is dependent upon the manufacturer's recommended servicing being carried out at the specified time or distance intervals. For full terms and conditions, please consult your Peugeot Dealer in the UK.

All new Peugeot motorhomes come with 12 months' Peugeot Assistance - breakdown assistance service. Peugeot Assistance includes European cover, homestart, roadside assistance, vehicle recovery and a free replacement car or hotel accommodation if required. For this service call 0800 294 0294

Fiat Warranty >>

Fiat provides a manufacturer's warranty for the base vehicle (as supplied to Auto-Sleepers) for a period of two years. For any issues with the base vehicle please contact your local Fiat dealer.

Your base vehicle warranty is subject to the terms and conditions contained in the respective chassis manufacturers' service literature. Your vehicle must be serviced in accordance with the chassis manufacturer's requirements.



Weights & Dimensions

	Van Conversions							Coachbuilts					
Model	Peugeot						Peugeot						
	Symbol	Symbol Plus	Warwick Duo	Fairford	K'ton XL	Kingham	Warwick XL	Nuevo EK	Nuevo ES	B'way EB	B'way EK	B'way EK TB LP	B'way FB
Engine	160bhp	160bhp	160bhp	160bhp	160bhp	160bhp	160bhp	160bhp	160bhp	160bhp	160bhp	160bhp	160bhp
Roof profile (low or overcab)	-	-	-	-	-	-	-	Low	Overcab	Low	Overcab	Low	Low
Designated Passenger Seats (excl. driver)	2	2	1	3	2	1	1	1	3	1	3	1	1
Berths (sleeping positions)	2	2	2	4	2	2	2	2	4	2	4	2	4
Overall Length in mm**	5413mm 17'9"	5998mm 19'8"	5998mm 19'8"	6363mm 20′ 11″	6363mm 20′ 11″	6363mm 20′ 11″	6363mm 20′ 11″	5752mm 18'10"	5752mm 18'10"	6320mm 20'9"	6320mm 20'9"	6320mm 20'9"	7205mm 23'8"
Overall Width (mirrors folded)	2260mm 7'5"	2260mm 7'5"	2260mm 7'5"	2260mm 7' 5"	2260mm 7'5"	2260mm 7'5"	2260mm 7'5"	2320mm 7'7"	2320mm 7'7"	2320mm 7'7"	2320mm 7′7″	2320mm 7'7"	2320mm 7′7″
Overall Width (mirrors extended)	2508mm 8'3"	2508mm 8'3"	2508mm 8'3"	2508mm 8' 3"	2508mm 8'3"	2508mm 8'3"	2508mm 8'3"	2690mm 8'10"	2690mm 8'10"	2690mm 8'10"	2690mm 8'10"	2690mm 8'10"	2690mm 8'10"
Overall Height (incl TV aerial)	2640mm 8'8"	2640mm 8'8"	2640mm 8'8"	2640mm 8' 8"	2640mm 8'8"	2640mm 8'8"	2640mm 8'8"	2875mm 9′5″	3005mm 9'10"	2970mm 9′9″	3005mm 9'10"	2970mm 9′9″	2930mm 9'7"
Internal Height (max)	1900mm 6′3″	1900mm 6′3″	1900mm 6′3″	1900mm 6′ 3″	1900mm 6′3″	1900mm 6′3″	1900mm 6′3″	1960mm 6′5″	1960mm 6′5″	1960mm 6′5″	1960mm 6′5″	1960mm 6′5″	1960mm 6′5″
Maximum Permissable Laden Mass (a) in kg	3300	3500	3500	3500	3500	3500	3500	3500	3500	3500	3500	3500	3500
Mass in Running Order (b) in kg	2815	2975	2857	3076	3054	3067	3031	2824	2936	2981	3081	2969	3112
Maximum User Payload (c) (c=a-b) in kg	485	525	643	424	446	433	469	676	564	519	419	531	388
Essential Habitation Equipment (d) in kg	10	10	10	10	10	10	10	17	17	17	17	17	25
Fresh Water Tank Size/ Waste Water Tank Size	69 litres/ 40 litres	69 litres/ 40 litres	69 litres/ 40 litres	69litres/ 40 litres	69 litres/ 40 litres	69 litres/ 40 litres	69 litres/ 40 litres	102 litres/ 71 litres	102 litres/ 71 litres	102 litres/ 71 litres	102 litres/ 71 litres	102 litres/ 71 litres	102 litres/ 91 litres
Bed Sizes													
Front Double	1860 x 1460mm 6' 1" x 4' 9"	1860 x 1660mm 6' 1" x 5' 5"	-	1940x 1340mm 6' 4"x4' 5"	1980 x 1880mm 6' 6" x 6' 2"	-	-	2100 x 1380mm 6'11" x 4'6"	2100 x 1380mm 6'11" x 4'6"	2100 x 1350mm 6'11" x 4'5"	2100 x 1840mm 6' 11" x 6' 0"	2100 x 1930mm 6'11" x 6'4"	2100 x 1220mm 6'11" x 4'0"
Rear Double	-	-	1870 x 1850mm 6' 2" x 6' 1"	1870 x 1220mm 6' 2" x 4'0"	-	1900 x 1200mm 6' 3" x 4' 0"	1870 x 1920mm 6' 2" x 6' 4"	-	-	-	-	-	1940 x 1250mm 6'4" x 4'1"
Nearside Single	1940 x 630mm 6' 4" x 2'1"	1800 x 650mm 5'10" x 2'2"	1850 x 680mm 6' 1" x 2' 3"		1980 x 680mm 6' 6" x 2' 3"	-	1900 x 700mm 6′ 3″ x 2′ 4″	1900 x 700mm 6'3" x 2'4"	1900 x 700mm 6'3" x 2'4"	1930 x 700mm 6'4" x 2'4"	1930 x 680mm 6'4" x 2'3"	1930 x 700mm 6'4" x 2'4"	
Offside Single	1715 x 700mm 5' 8" x 2' 4"	1920 x 740mm 6' 4" x 2' 5"	1850 x 680mm 6' 1" x 2' 3"	-	2050 x 700mm 6' 9" x 2' 4"	-	1900 x 700mm 6′ 3″ x 2′ 4″	1880 x 700mm 6'2" x 2'4"	1800 x 900mm 5'11" x 2'11"	1930 x 700mm 6'4" x 2'4"	1840 x 930mm 6'0" x 3'1"	1860 x 700mm 6'2" x 2'4"	-
Roof Bed	-	-				-			1940 x 1280mm 6' 4" x 4' 2"	-	1940 x 1280 6' 4" x 4' 2"	-	

The MRO is is the mass of the unladen vehicle, including an allowance for the driver (assumed 75 kg) and a 90% full fuel tank. The MRO is calculated with the fresh water tank empty. If you travel with water in the freshwater tank then the User Payload will reduce accordingly.

The optional Comfort-Matic gearbox on the Fiat chassis will increase the MRO by 50 kg and therefore reducing the user payload by the same amount. All masses and weights are subject to a tolerance of +/-5% complying with the European Directive 1230/2012. All motorhomes in this brochure conform to the European Standards for Motorhomes: EN1646 -1, EN 721, EN1949 and EN 1648-2. They have also been granted European Whole Vehicle Type Approval to EC Directive 2007/46. We would strongly advise against modifying vehicles in any way that could affect the validity of these Standards or Directives.

Coachbuilts Peugeot AL-KO Mercedes-Benz													
		Peugeo	t AL-KO				Ме	rcedes-B	enz				
Corini	um FB	Coriniu	m Duo	Corini	um RB	Bourton	W'combe	Malvern	Burford	Burford Duo			
160bhp	160bhp Weight Upgrade	160bhp	160bhp Weight Upgrade	160bhp	160bhp Weight upgrade	163bhp Auto	163bhp Auto	163bhp Auto	163bhp Auto				
Lo	ow	Lo	w	Lo)W	Low	Low	Low	Low	Low			
	1		I		1		1	1	1	1			
•	4		ļ.	4		2	2	4	4	4			
7755m	m 25′5″	7755mr	m 25'5"	7755m	m 25′5″	6485mm 21'3"	7330mm 24'1"	7330mm 24'1"	7920mm 26'0"	7920mm 26'0"			
2320m	nm 7′7″	2320m	m 7′7″	2320m	m 7′7″	2260mm 7'5"	2350mm 7'9"	2350mm 7'9"	2350mm 7'9"	2350mm 7'9"			
2770m	m 9'1"	2770mr	n 9'1"	2770m	m 9'1"	2660mm 8'9"	2780mm 9'1"	2780mm 9'1"	2780mm 9'1"	2780mm 9'1"			
2930m	nm 9'7"	2930m	m 9′7″	2930m	m 9'7"	2860mm 9'5"	2860mm 9'5"	2860mm 9'5"	2880mm 9'6"	2880mm 9'6"			
1960m	nm 6′5″	1960m	m 6′5″	1960m	m 6'5"	1960mm 6'5"	1960mm 6'5"	1960mm 6'5"	1960mm 6'5"	1960mm 6'5"			
3500	4000	3500	4000	3500	4000	3500	4100	4100	4100	4100			
3207	3257	3137	3187	3237	3287	2983	3258	3241	3473	3403			
293	743	363	813	263	713	517	842	859	627	697			
1	7	1	7	1	7	17	25	17	17	17			
	itres/		91 litres/ 71 litres		91 litres/ 71 litres		91 litres/ 71 litres	91 litres/ 78 litres					
2210x1220mm 7'3"x4'0"		2210x1: 7′3″x			220mm x4'0"	2100 x 1920mm 6′11" x 6′4"	2210 x 1270mm 7'3" x 4'2"	2210 x 1220mm 7'3" x 4'0"	2210 x 1220mm 7'3" x 4'0"	2210 x 1220mm 7'3" x 4'0"			
	1860 x 1300mm 6'1" x 4'3"		1940x1 6′4″;	220mm x4'0"	-	-	1980 x 1370mm 6'6" x 4'6"	1860 x 1300mm 6'1" x 4'3"	-				
	- 1860 x 780mm 6'1" x 2'7"		-		1920 x 730mm 6'4" x 2'5"	1940 x 700mm 6'4" x 2'4"		-	1860 x 780mm 6'1 x 2'7"				
	- 1860 x 780mm - 6'1" x 2'7"				1920 x 730mm 6'4" x 2'5"	1900 x 700mm 6'3" x 2'4"	-	-	1860 x 780mm 6'1 x 2'7"				
					-	-		-	-				

The Maximum User Payload includes:

- Conventional load, is the allowance for passengers
- Essential habitation equipment includes items and/or fluids required for safe and proper functioning of the habitation equipment.
- Optional equipment is items available from the manufacturer over and above the standard specification.
- Personal effects, items not effected by the above.







Our Dealer Network

BC Motorhomes

Heathfield Road Heathfield Industrial Estate Ayr, Scotland, KA8 9HE Tel: 01292 272 277

Choose Leisure

The Showroom, Howfield Lane /A28, Chartham Canterbury, Kent CT4 7HG Tel: 01227 733 557

Cotswold Motorhomes Ltd

Court Farm, Twigworth Gloucester GL2 9PX Tel: 01452 857 131

Derby Motorhomes

Chapel Street Derby, DE1 3GU Tel: 01332 360 222

Go European

Motorhomes & Caravans Dobbies Garden World Watling Street, Gailey Staffordshire ST19 5PP Tel: 01902 791 222

Highland Campers

Kerrowaird Farm Steading Dalcross, Inverness, Scotland IV2 7JQ Tel: 01667 493 976

Marguis Berkshire

Oxford Road Chieveley, Nr Newbury, Berkshire RG20 8RU Tel: 01635 248 888

Marquis Devon

Lee Mill Ivybridge Plymouth Devon PL21 9EG Tel: 01752 892 977 **Marquis Dorset**

41-45 Old Wareham Road Poole Dorset BH12 4QN Tel: 01202 738 777

Marquis Durham

Durham Road Birtley, Chester Le Street County Durham DH3 2QZ Tel: 0191 492 2480

Marquis Gloucestershire

Mill Avon Holiday Park Gloucester Road, Tewkesbury Gloucestershire GL20 5SW Tel: 01684 296 222

Marquis Hampshire

Winchester Road, Lower Upham, Nr Southampton Hampshire SO32 1HA Tel: 01489 860 666

Marquis Lancashire

Riversway Leisure Village Chain Caul Road Preston, Lancashire, PR2 2PD Tel: 01772 731 313

Marquis Northants

The Causeway Great Billing Northampton NN3 9EX Tel: 01604 402 888

Marquis South Yorkshire

Rotherham Road Dinnington,Sheffield South Yorkshire S25 3RF Tel: 01909 565 222

Marquis Suffolk

Farthing Road Sproughton, Ipswich Suffolk IP1 5AP Tel: 01473 747 675

Marquis Surrey

Station Approach Gomshall Guildford Surrey GU5 9NX Tel: 01483 203 335

Marquis Sussex

Eastbourne Road (A22) Golden Cross East Sussex BN27 4AN Tel: 01825 873 377

Nick Whale Motorhomes

Lauriston Business Park Pitchill Evesham, Worcestershire WR11 8SN Tel: 01386 870 852

Moran Motorhomes

Orleton Road Ludlow Business Park Ludlow, Shropshire SY8 1XF Tel: 01584 876 911

Perthshire Caravans

Dundee Road Errol Perth, Tayside Scotland PH2 7SR Tel: 01821 670 212

Simpsons Motorhomes

Suffolk Road Great Yarmouth, Norfolk NR31 0LN Tel: 01493 601 696

SMC Motorhomes

Northern Road, Newark Nottinghamshire NG24 2EU Tel: 01636 670 760

Spinney Motor Caravans

Knutsford Road Cranage Nr Holmes Chapel, Cheshire CW4 8HJ Tel: 01477 535 808

Stowford South Wales

Ely Valley Road Coed Ely, Llantrisant CF39 8BL Tel: 01443 672 333

West Country Motorhomes

Brent Knoll, Bristol Road (A38), Brent Knoll, Highbridge Somerset TA9 4HG Tel: 01278 761 200

West Country Motorhomes Swindon

20 Turnpike Road, Blunsdon Swindon, Wiltshire SN26 7EA Tel: 01793 726 666

3A's Leisure Stephens Way

Stephens Way, Carmarthenshire SA31 2BG Tel: 01267 234 459

3A's Leisure Cross Hands

Crosshands Unit 11b, Carmarthenshire SA14 6RE Tel: 01269 843 683

Auto-Sleepers Limited, Orchard Works, Willersey, Nr Broadway, Worcestershire WR12 7QF, England Tel: +44 (0)1386 853338 Fax: +44 (0)1386 858343 www.auto-sleepers.com

This brochure is for guidance purposes only. Please be sure to check our full current and technical specifications with your retailer before placing your order. This brochure does not constitute an offer by the Auto-Sleepers Group Ltd (Auto-Sleepers), It's the continual policy of Peugeot, Mercedes-Benz. Flat and Auto-Sleepers to seek to improve their vehicles in every way and so whilst every effort has been made to ensure the details set out in this brochure were correct at the time of going to press, they are unable to accept responsibility for discrepancies between these and subsequent models shown. Auto-Sleepers reserve the right to alter the specifications and price at any time without prior notice.

Auto-Sleepers design its Motorhomes to provide a variety of potential uses for its customers. Each vehicle features the optimum storage, fluid, seating and sleeping capabilities. While the customer enjoys this potential, they have the responsibility to select the proper combinations of loads without exceeding the chassis weight capacities. Bedding and "dress" items shown in photography are used for illustrative purposes only and are not part of the vehicle specification. The End Of Life Vehicle Directive for Peugeot - please visit www.peugeot.co.uk under the Environment section. For more details on Mercedes - please visit www.2. mercedes-benz.co.uk and for Fiat - please visit http://www.fiatprofessional.co.uk/services/assistance/end-of-life-vehicle-collection. Please note that imperial conversions have been rounded to the nearest inch. Dimensions are based on vehicles with standard wheels. All weights and dimensions are subject to manufacturing tolerances and refer to standard specification models and do not include any options. Effective 1st October 2018. This literature supersedes all others.